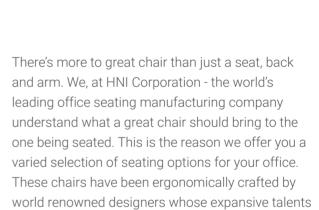








Seating Solutions



ensure you work in both comfort and style









Acuity

Beyond magnificent

Acuity is an ergonomically correct chair that instantly and comfortably fits every user regardless of their body type. In essence, a chair that is designed to adapt you, not the other way around



Designer BRUCE FIFIELD

Bruce is a graduate of Industrial design from Rhode Island School of Design (RISD). In 1986, he co-founded Design Continuum Italia,where he provided strategic leadership in design and development prior to opening Studio Fifield in 2010. With over 30 years experience, his innovative design have won him numerous awards, including IDSA, IF, Red Dot, Best of Neocon, and the Compasso D'oro



Vision of comfort and style

When designing Acuity, we began by building a team, ergonomists, physical therapists, researchers and Bruce Fifield of Milan-based Design Continuum Italia to lead the design. Then we watched so we could learn. We examined what people need from their chairs. We scrutinized every detail, and we created a chair to instantly and comfortably fit every user.





Eight-way

positioning lets you type, talk, or slip the arms out of your way for easy get up and go. It allows you to choose the positions of the armrest that suit your posture



Fit-to-body

moving the seat up, down, and back and forth with just the touch at you fingertip



Fit-to-task

with a simple slide control that locks, tightens, or loosens the tilt

We Call it Acufit™

You'll call it a new kind of comfort. A weight-activated mechanism responds to body weight and keeps the seat and back moving in relation to one another during recline, providing the ideal amount of support. So it fits any body and supports every task.



Acufit[™] **Ergonomics**

Reflects the human body. Supports the human body.













Mesh back with leather seat




Mesh back with fabric jacket & seat



Mesh back & fabric seat

Upholstery Seat



Upholstery Back





DUSK • LUSTRE



Frame

GRAPHITE • TITANIUM

Chassis/Base







POLISHED ALUMINIUM

Statement of Line

All measurements in millimeters

DESCRIPTION	OVERALL DI	OVERALL DIMENSIONS		SEAT DIMENSIONS			BACK DIMENSIONS		
Acuity	Height	Width	Depth	Height	Width	Depth	Height	Width	Depth
Mesh back with leather jacket & seat	1043-1184	664	635	428-558	483	393-470	428-558	483	393-470
Mesh back with leather seat	1043-1184	664	635	428-558	483	393-470	428-558	483	393-470
Mesh back with fabric jacket & seat	1043-1184	664	635	428-558	483	393-470	428-558	483	393-470
Mesh back with fabric seat	1043-1184	664	635	428-558	483	393-470	428-558	483	393-470

Sustainability











Mimeo

The shape of movement

Mimeo seating from HNI is designed to move with you.
Created for today's active workplace, active workstyles,
and active sitting. Mimeo is responsive and supportive
of your every move. It hugs you. Embraces you. Envelops you.
No matter your task. No matter your size or shape.
Mimeo becomes one with you.



Designer BRUCE FIFIELD

Bruce is a graduate of Industrial design from Rhode Island School of Design (RISD). In 1986, he co-founded Design Continuum Italia, where he provided strategic leadership in design and development prior to opening Studio Fifield in 2010. With over 30 years experience, his innovative design have won him numerous awards, including IDSA, IF, Red Dot, Best of Neocon, and the Compasso D'oro



Created for today's active workplace

With distinctive style and dynamic support,
Mimeo task seating supports the changing workplace
by enabling unrestricted movement and cross-functional
interaction throughout the day. Its appropriate scale allows
it to be easily transported and visually integrated





Integrated back handle easy to transport, bringing function to any space, effortlessly



Intelliform™ back technology

includes a polymer back, allowing the material to flex and move with the user.

All-day support

IntelliForm back technology and advanced materiality embrace the user, providing consistent contact for personalized comfort.



Innovative Intelliform[™]

Responsive and supportive of your every move.





Mimeo







With fixed arms

Upholstery Seat







KM07 • KM05 • KM01

Upholstery Back







NR66 • NR90 • NR10

Back Carrier









Frame





T • BLK

Base



Statement of Line

All measurements in millimeters

DESCRIPTION	OVERALL DIMENSIONS			SEAT DIMENSIONS		
Mimeo	Height	Width	Depth	Height	Width	Depth
High Back Chair	920-1050	600	600	410-535	450	510

Sustainability









Combine the upholstery options on seat and back to customise the chair



Lyric

Comprehensive family of seating

Your workplace has stories, created by people and the products that support them. Lyric, HNI's newest comprehensive family of seating, brings a unified look to your entire space. Its comfort and intuitive functionality, paired with its simple yet striking lines, make it a perfect fit for wherever you work.



Designed by **Deisig Design**

To industrial designer Wolfgang Deisig, the most personal—and most important—object in the office is the work chair. Since 1971, when he founded Deisig Design Studio, the Berlin-based design team have focused much of their time and talent designing chairs that welcome the people who use them. Based on deep ergonomic research and the changing ways of working, new and innovative concepts have been developed and have received major international Design Awards



Unfied and Cohensive look to entire space

Lyric is the HNI's most comprehensive family of seating and brings a unified, cohesive look to your entire space. We've made it simple to add style and comfort into your environment.





Task chair & stool

The Lyric task chair and stool suit a wide range of applications and users. mesh or upholstered mesh back to provide comfort for all-day sitting.



Side chair

seating solutions come with multiple options such as glides or casters and mesh or upholstered back. Its simple design pairs well with the task chair.



Multi-purpose chair

is designed to excel in a multi-use area. This lightweight yet durable design is available with four-leg or sled base for easy use and storage.











Casters



Four-leg base

Base/Castor

Multi-Purpose Shell & Side Frame

Four-leg base armless

Four-leg base with castor

Sled base armless



Multi-Purpose Shell



Statement of Line

All measurements in millimeters

DESCRIPTION	OVERALL DIMENSIONS			SEAT DIMENSIONS		
Lyric	Height	Width	Depth	Height	Width	Depth
with headrest	1170-1260	720	720	410-500	480	415-465
without headrest	1000-1090	720	720	410-500	480	41 5-465

Sustainability











Relate

Contemporary design

The Relate family of chairs is a single solution for the entire office with its contemporary design, active ergonomic features, and range of seating options. It's perfect for private offices, workstations, guest seating, conference rooms, training rooms, cafés, and standing-height workstations.



Designer MARCUS KOEPKE

German designer Marcus Koepke graduated from the University of Cincinnati College of Design, Architecture, Art and Planning. Since the foundation of his firm, Marcus Curtis Design, in Indianapolis, USA, he has produced award winning seating lines, including #19, Sum, Relate and Seek created for Allsteel Inc.



A Complete • Collection •

Relate offers a full line of complementary seating that coordinates across the entire office. Choose from task or multi-purpose models.





Task chair

ergonomic features allow you to personalize your comfort quickly and ensuring your focus remains firmly on the task at hand



Multi-purpose chair

contemporary ergonomic design for a comfortable seating experience. Pivoting back and contoured seat adjusts to body movements, distributing weight while soothing pressure points. From collaborative areas to informal conferences

Innovative technologies

and easy-to-use adjustments allow you to personalize your chair as quickly and as frequently as you change your task



Perfect for all spaces more choices for the Right fit



Relate







High-back in mesh



High-back in fabric




Medium back in fabric







Upholstery Seat






































Upholstery Mesh Back



BLACK

Statement of Line

All measurements in millimeters

DESCRIPTION	OVERALL D	OVERALL DIMENSIONS			SEAT DIMENSIONS		
Relate	Height	Width	Depth	Height	Width	Depth	
High Back Chair	993-1123	660	610	440-570	480	380-460	
Medium Back Chair	943-1073	660	610	440-570	480	380-460	
Side Chair	850	620	550	470	460	410	
Medium Back Chair	220-290	330	180	-	-	-	

Sustainability









Combine the upholstery options on seat and back to customise the chair



Evo

One Chair Many Spaces

People are moving around the workspace to get work done, and the conference room or shared bench has become the home away from home. With intuitive controls, automatic weight-activated tension, and enhanced, long-term comfort Evo is a complete seating offering for wherever and however people work.



Designed by Studio FIFIELD

Bruce Fifield and his namesake studio in Milan, Italy, is best known for masterful orchestration of user insight, technical innovation and design excellence in the creation of award-winning products. Upon graduation from RISD Bruce consulted on the design of office products with Olivetti. Subsequently he co-founded Design Continuum Italia where he led design strategy, user research and the creative direction of new product development. Bruce and his studio have won accolades which include the prestigious Compasso D'Oro, Best of NeoCon, IDA, IF Design, Red Dot, Good and Green Good Design Awards from the Chicago Athenaeum and the Architizer A+ Awards.



Your World • of Wellness •

Evo is a thoughtfully designed chair focused on ergonomics, its build quality combined with intuitive controls and automatic weight-activated tension ensure healthier performance levels, as well as overall well-being within the workplace.





Cohesive design
The Evo family is adaptable and interchangeable for use in multiple spaces



Personalized comfort

Open arms allow for multiple sitting posture and remain lateral when reclining for maximum support



Intuitive options
Easy-to-reach, up-front
controls allow fingertip access
and ergonomic adjustment

Our design, your comfort

Evo chairs feature
weight-activated recline so
there's no additional tension
adjustment. Intuitive
controls, along with
specially sculpted and
formulated seat foam,
create a comfortable sitting
experience for wherever and
however people work.



Complete

Seating solution for wherever and however people work















Task chair

Task stool

Conference chair

Upholstery Back



Accent Seat/Back Stitch Colors



Task & Conference Base/Frame Finishes






TITANIUM



BLACK







SILVER BLACK

Statement of Line

POLISHED ALUMINUM

All measurements in millimeters

DESCRIPTION	OVERALL D	OVERALL DIMENSIONS			SEAT DIMENSIONS			
Evo	Height	Width	Depth	Height	Width	Depth		
Task chair	978-1105	660	660	413-540	508	394-464		
Task stool	1168-1422	660	660	603-838	508	394-464		
Conference chair	889-1016	660	660	413-540	508	406-476		
Side chair	832	565	591	460	470	413		

Sustainability









Retreat Executive Conference

Refined Craftsmanship

Retreat Executive | Conference seating extends premium comfort throughout meeting and private office spaces with its iconic design known from the Retreat lounge collection.



Designed by **Bendtsen Design Associates**

Bendtsen Design Associates (BDA) is a multi-faceted design studio that believes truly elegant design solutions are created by finding a harmony between the contour lines of a product and the technical components that hold it together. This deep understanding informs their development process and creates elegant development solutions.



Retreat Family •

The Retreat collection includes executive conference, wing-back, high-back, and low-back chairs, and a matching ottoman.





Refined craftsmanship Soft lines and detailed stitching, paired with expert craftmanship, create an elevated aesthetic.



Iconic design
Integrated tilt mechanism and optional return-to-centre base maintains order and enables smooth transitions

Premium comfort

Conforming seat foam and contoured back envelopes the user to maintain comfort and posture.



Seating
for All
Generations
creating
a timeless
and cohesive
aesthetic





Mid-back with castors







Mid-back with glides

Low-back with glides

Upholstery Seat/Back















CLOUD

LILAC

YEARLING
 WELL

Base





POLISHED ALUMINUM

Statement of Line

All measurements in millimeters

DESCRIPTION

OVERALL DIMENSIONS

Retreat Executive Conference	Height	Width	Depth	
Mid-back with castors	1158	693	699	
Mid-back with glides	1107	747	743	
Low-back with castors	869	693	665	
Low-back with glides	792	746	742	

Sustainability







Trus

Trusted partner in the workplace

A nod to all the extraordinary high flying performers, Trus is a remarkable new office chair that elevates our coherence and confidence in our work environment. It's designed to adapt while supporting the spine, for seated postures that adjust as work activities change. The advanced intuitive seat recline provides optimized comfort.



Unparalleled comfort

Trus eases collaboration, increasing comfort through its fully-cushioned back seat quality upholstery for a pleasant and understated look. Harnessing communication and aiding interaction, it's ideal for casual dialogues or short discussions with partners, ensuring you're always satisfied.





Integrated headrest by virtue of design

Trus embraces natural head position for adapted comfort.



Dynamic Armrest

Three-dimensional adjustable arms offer long-term support and eventual comfort

Paired for Workplace Harmony

Trus is up to every type of work challenge, from focused work to collaborative groups, perfectly integrating into modern office spaces. Stool or task seating, the light, stylish, simple aesthetics present elegant forms.



Appealing Assembly

Trus family features true comfort, intuitive functionality and high performance – mid to high back to executive chair, and stool, its enticing versatile family perfectly suited for beautiful spaces.

















Mid back




Task stool with casters

Upholstery Back



Upholstery Seat



Leather









ETERNAL GRAY BASIC BLACK

Statement of Line

All measurements in millimeters

DESCRIPTION	OVERALL D	OVERALL DIMENSIONS			SEAT DIMENSIONS		
Trus	Height	Width	Depth	Height	Width	Depth	
High Back with Headrest	1125-1215	730	730	405-495	405-455	485	
High Back	995-1085	730	730	405-495	405-455	485	
Mid Back	945-1025	730	730	405-495	405	485	
Task Stool with Casters	1125-1375	730	730	585-835	405	485	





Plaza

Simple Aesthetics. Exceptional Comfort

Plaza is an essential chair for office spaces, optimally created for all possible workplace environments. Combining aesthetics, performance and comfort, Plaza is the perfect chair for your workplace.



Aesthetics Enhanced for Effortless Interaction

Plaza fits into every work space, be it easy discussion in conference room or quick discussion in huddle room, Plaza is your definitive chair, a clever choice that blends communication, comfort and aesthetics









Streamlined Seat Cushion

Designed to easily adapt to the natural seated posture, the streamlined seat cushion offers comfort for extended periods throughout the day.



High-tech Intuitive Adjustment

With its simple design and advanced engineering, the Intuitive Adjustment combines state-of-the-art ergonomic functions and technology that supports your every task and gesture.

Simple and honest

Plaza's breathable mesh back with streamline arms and seat create a unique visual interest.



Comfort Effortless Interactions

Combining aesthetics and performance with comfort









Polished aluminium base

Upholstery Seat



Upholstery Back



Frame



LIGHT GREY • DARK GREY • BLACK

Statement of Line

All measurements in millimeters

DESCRIPTION	OVERALL DIMENSIONS			SEAT DIMENSIONS		
Plaza	Height	Width	Depth	Height	Width	Depth
with arm	960-1045	660	660	440-525	420	490





Liquid

Made to Measure

Liquid chair presents a stylish design alongside sophistication and superb performance. With its seating's soft curves and pleasing contours, it offers visual aesthetics that match any workplace.



Enduring Comfort to Enhance Health

Gentle back curves allow for flexible and customized comfort, allowing for a range of dynamic seating postures. Liquid enhances a healthy work life anywhere, everywhere





Comfortably by design Liquid's high back design provides necessary back support especially for long working hours



HeadrestSpecially-designed headrest offers comfort and support to relieve neck tension.

Comfortable

Well-being

intuitive ergonomic frame and high-performance functionality puts health at the forefront. Stressful work settings are replaced by fresh ideas and focused concentration.



For Collaboration

Brainstrom Interact Create











With headrest & adjustable arms

Upholstery Seat





LS811 • LS806

Upholstery Back





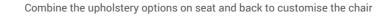


Statement of Line

All measurements in millimeters

DESCRIPTION	OVERALL DI	OVERALL DIMENSIONS			SEAT DIMENSIONS		
Liquid	Height	Width	Depth	Height	Width	Depth	
with adjustable arm	1010-1105	690	690	1160-1255	690	690	
with headrest & adjustable arm	450-545	460	475	450-545	460-500	475	













HNI is one of the leading office furniture manufacturers in the world, headquartered in Iowa, USA. Our brands namely, Allsteel, HBF, HON, Gunlocke, HNI India and HNI Lamex are among the strongest, most widely known and respected in the industry. HNI's product offering covers all spaces in an office that includes workstations, seating solutions, collaborative furniture and wide range of private offices and conference room solutions.



Ahmedabad • +91 9558598265 | Bengaluru • +91 7259021281/82 | Gurugram • +91 8800392662 |

Chennai • +91 9884135858 | Hyderabad • +91 8800392655 | Kolkata • +91 8584039470 |

Mumbai • +91 8600039632 | Pune • +91 8600039646

Email: response@hni-india.com | www.hni-india.com

Disclaimer:

Natural Variation in colour and structure of raw material for fabrics / paints / laminates, makes it impossible to guarantee that the final shades will match perfectly in every case. Minor discrepancies in the colour of the goods supplied, subsequent or supplementary items cannot therefore be recorded as justification for any claim to replacement. Batch to batch variations in shade / colour matching may occur within commercial tolerances. Since different classes of paints are required for MDF and metal items, perfect shade matching cannot be brochure are the copyright of HNI India and any duplication and or reproduction in any form without prior permission is strictly prohibited.

Printed on Chlorine-Free Paper